# CASE STUDY

# FLUIDICODES

SOFTWARE

**SUPPORT** 

TRAINING CUSTOMIZATION

## **CONTACT OUR LOCAL OFFICES**

UNITED ARAB EMIRATES +971 4330 8666 +966 13 8318182 SAUDI ARABIA +971 4330 8666 EGYPT **BULGARIA** +359 88 8813820 **UNITED KINDOM** +44 20 3753 4607



Y sales@fluidcodes.com

consulting@fluidcodes.com



fluidcodes.com







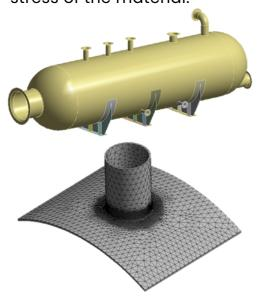
### FEA OF A HORIZONTAL PRESSURE VESSEL

#### CHALLENGES

In this study, the evaluation of nozzle- shell junction of a horizontal pressure vessel was performed using finite element analysis. High stress at the nozzle to head or shell junction area are common. Due to discontinuity of the geometry, the defect can occur and the junction region can become the weakest point, which will be the source of failure of the whole structure. Thus, a reliable and accurate analysis method for head or shell to nozzle junction is necessary. The Sub-modeling technique in ANSYS was used for this study to accurately predict the stress concentration. The nozzle load data and internal working pressure loads were considered for the study.

#### ENGINEERING SOLUTION

The result of the analysis showed high-stress concentration developed at the Nozzle Shell junction due to an abrupt change in the geometry and the consequent change in stress flow. The maximum stress was less than the yield stress of the material.






Figure 2. Stress contour plot of global model




Figure 3. Stress contour plot of submodel

